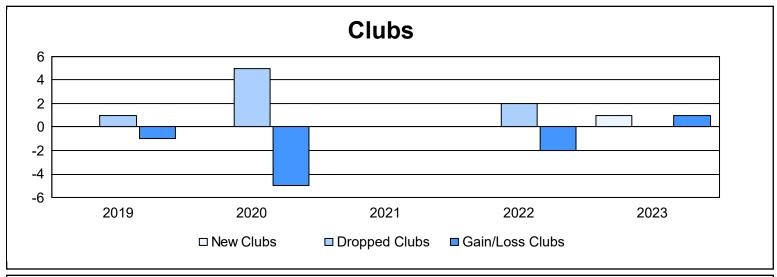
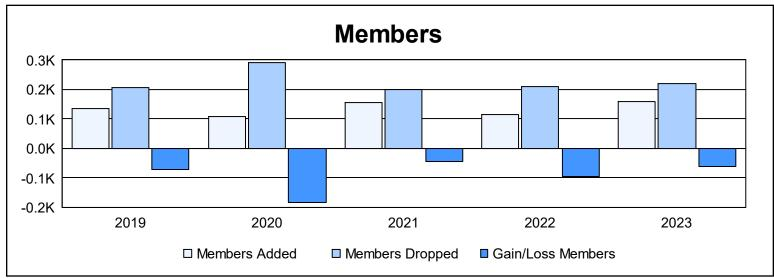
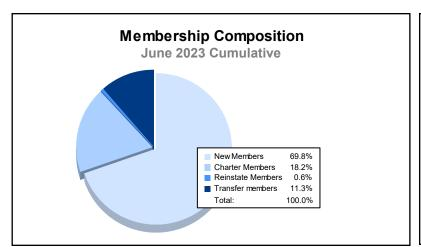
District 333 D

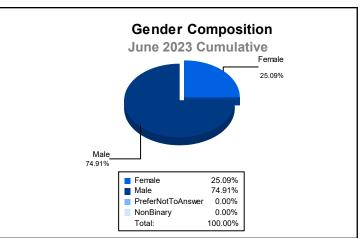
As of June 2023 Cumulative

Year	New Clubs	Dropped Clubs	Gain/ Loss Clubs	New Members	Charter Members	Reinstate Members	Transfer Members	Total Member Added	Total Members Dropped	Gain/ Loss Members
2018-2019	0	1	-1	134	0	0	1	135	207	-72
2019-2020	0	5	-5	106	0	0	3	109	292	-183
2020-2021	0	0	0	145	0	6	5	156	201	-45
2021-2022	0	2	-2	103	7	1	4	115	209	-94
2022-2023	1	0	1	111	29	1	18	159	219	-60
Average	0	2	-1	120	7	2	6	135	226	-91









MBR0065 Page 2 of 2 1/12/2024 9:43:55AM